User manual for online registration of non-resident legal entities

Successful business takes roots from an easy registration process.

Today, **foreigners or stateless persons (non-residents)** can easily establish a limited liability company online in Azerbaijan without coming to Azerbaijan, and save their time.

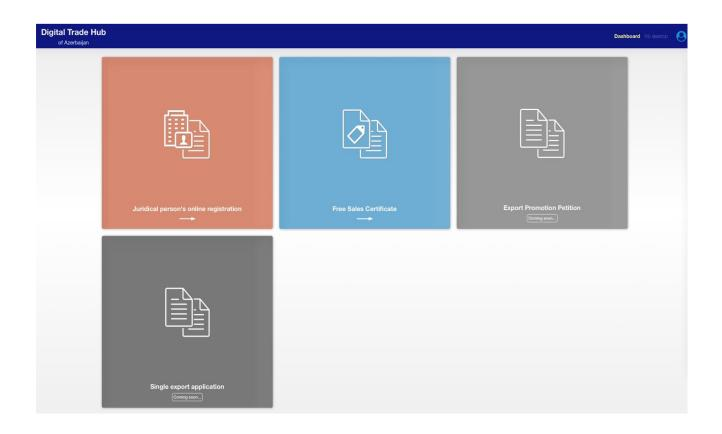
For the implementation of electronic state registration of a limited liability company with foreign investments, a foreigner or a stateless person (non-resident) fills out the e-application form placed in the web portal of the relevant executive authority and confirms it with an enhanced electronic signature.

Only 9 steps are required for this.

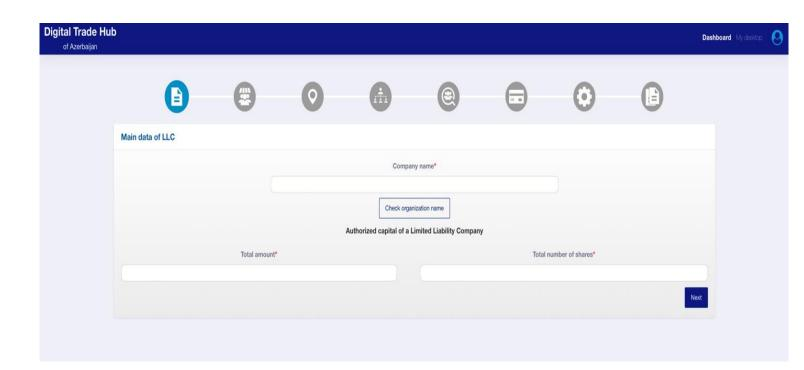
Step 1. User entering the web portal <u>www.dth.az</u>, presses the "Login" button and logs in the e-profile by using "Asan İmza".



Step 2. When the applicant logs into "E-Profile", a dashboard is opened. Here the user chooses the service "Online registration of legal entities".



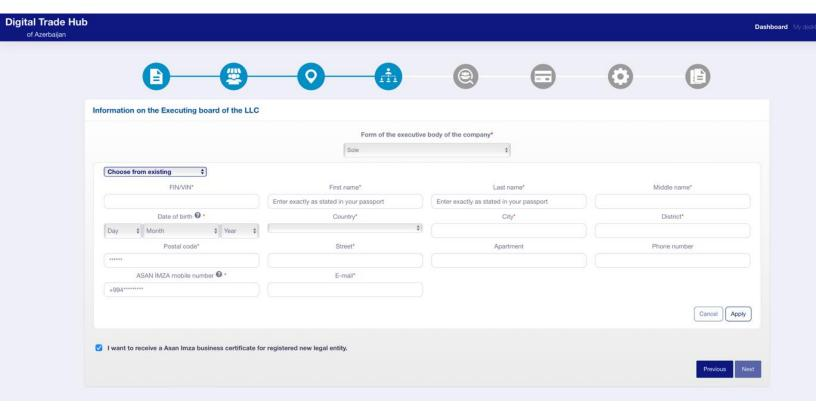
Step 3. The applicant enters the name of a Limited Liability Company, the total amount of an authorized capital, information on the shares of founders into the system.



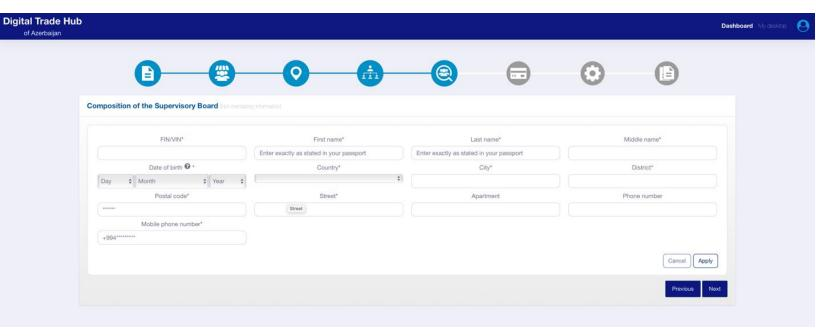
Step 4. The applicant enters information on the founder physical person. FIN, surname, first name, patronymic, date of birth, place of birth, address of permanent residence, e-mail address, contact telephone details, number of shares are entered.

	0		(2)		0	
Founder physical data						
Virtual identification number*	First name*		Last name*		Middle name*	
Date of birth • •	Enter exactly as stated in your passport Country*		Enter exactly as stated in your passport City*		District*	
Day \$ Month \$ Year \$	\$		Apartment		P	none number
HIIII	50000			urumun.		NITE TOTAL
Mobile phone number*	Amount paid to cha	arter capital*	Number of shar	es in charter capital*		
						Cancel Apply
		Current tota	al amount: 0 / 100			

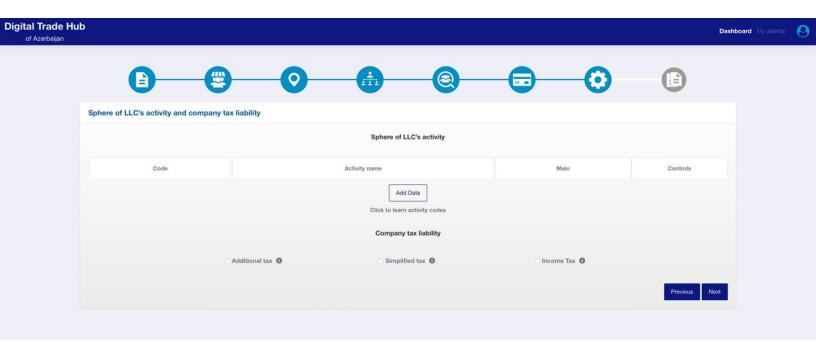
Step 5. The applicant enters information on the executive body of a Limited Liability Company (the form of the executive body, which should be "sole" or "collegial").



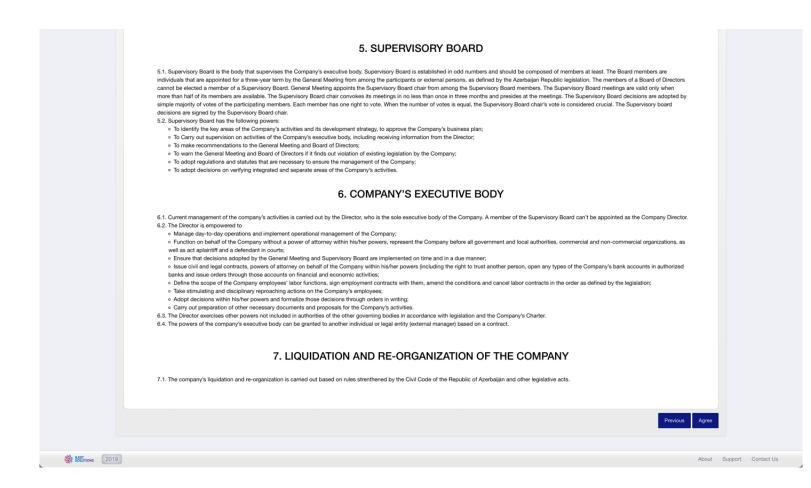
Step 6. The applicant enters information on the members of supervisory board.



Step 7. The applicant enters information on the LLC's field of activity, its tax liability, VAT registration, labour contracts.



Step 8. The applicant gets familiar and approves the automatically generated Application form and Charter of a Limited Liability Company.



Step 9. The applicant signs the application using "Asan Imza" (e-signature) mobile electronic signature and submits it to the State Tax Service.



The application is processed within 2 working days. If information is properly filled out, the relevant documents (Charter of a Limited Liability Company, Certificate, Extract from the

state register and "Asan Imza" (Business Certificate) are forwarded to the User's Profile in the e-clerical work session, a notice on successful completion of the online registration of a legal entity is submitted to the e-mail provided in the application. If information is not properly filled out, a notification is sent to the user's e-mail on termination of a process.

Take advantage of an easy registration process and have a successful business. Establish your own limited liability company in Azerbaijan with comfort, time saving and without traveling to Azerbaijan.